## E11-2007-187

E. E. Donets, E. A. Hayryan, O. I. Streltsova

BLOW-UP/SCATTERING ALTERNATIVE FOR A DISCRETE FAMILY OF STATIC CRITICAL SOLUTIONS WITH VARIOUS NUMBER OF UNSTABLE EIGENMODES

Submitted to «Physical Review D»

Донец Е. Е., Айрян Э. А., Стрельцова О. И.

E11-2007-187

Альтернатива формирование сингулярности / рассеяние для дискретного семейства критических статических решений с различным числом собственных неустойчивых мод

Задача распада сферически-симметричных статических решений системы уравнений SU(2) Янга-Миллса с дилатоном (ЯМд) исследована самосогласованным образом в нелинейном режиме. Показано, что все рассмотренные решения являются различными пороговыми конфигурациями, разделяющими рассеивающиеся решения и решения, приводящие к образованию сингулярности, причем только возмущение основных неустойчивых собственных мод ответственно за появление альтернативы образование сингулярности/рассеяние. В то же время возмущение высших неустойчивых собственных мод всегда приводит к формированию сингулярности. Распад основного N=1 решения представляет особый интерес, поскольку образующиеся волны обнаруживают свойства солитонов. В работе также обсуждается возможность применимости полученных результатов к задаче гравитационного коллапса типа I для безмассовых полей материи.

Работа выполнена в Лаборатории информационных технологий ОИЯИ.

Препринт Объединенного института ядерных исследований. Дубна, 2007

Donets E. E., Hayryan E. A., Streltsova O. I.

E11-2007-187

Blow-up/Scattering Alternative for a Discrete Family of Static Critical Solutions with Various Number of Unstable Eigenmodes

Decay of regular static spherically symmetric solutions in the SU(2) Yang–Mills-dilaton (YMd) system of equations under the independent excitation of their unstable eigenmodes has been studied self-consistently in the nonlinear regime. We have obtained strong numerical evidences that all static YMd solutions are distinct local threshold configurations, separating blow-up and scattering solutions, and the main unstable eigenmodes are only those responsible for the blow-up/scattering alternative. On the other hand, excitation of higher unstable eigenmodes always leads to finite-time blow-up. The decay of the lowest N=1 static YMd solution is an exceptional case because the resulting waves reveal features peculiar to solitons. Applications of the obtained results to Type-I gravitational collapse of massless fields are briefly discussed.

The investigation has been performed at the Laboratory of Information Technologies, JINR.

Preprint of the Joint Institute for Nuclear Research. Dubna, 2007

### INTRODUCTION

In the last decade a considerable progress has been achieved in understanding of singular «blow-up» solutions of nonlinear evolution equations with smooth initial data possessing finite energy. Some issues under consideration were inspired by pioneering work by Choptuik [1] on a gravitational collapse of massless field. This task has been developed in a number of new ways including gravitational collapse of nonlinearly interacting massless fields, such as Yang–Mills field and nonlinear sigma-models [2–4]. Other related issues were motivated by recent studies on blow-up in nonlinear wave equations [5–16].

The nature of the threshold of singularity formation is of particular interest. This problem was studied analytically and, mostly, numerically and it was realized that there are at least two kinds of critical solutions which play a role of local thresholds, separating dispersing and singular solutions.

The thresholds of the first kind are self-similar solutions possessing one unstable mode. Critical solutions of this type can be both discretely self-similar or continuously self-similar. Continuously self-similar thresholds are well-known solutions and their explicit form was found in some cases even analytically as solutions of system of ordinary differential equations after substitution of the «self-similar» anzats. Discretely self-similar critical solutions are more subtle objects and they were first discovered in numerical studies of Type-II gravitational collapse of massless fields [1, 3, 4, 17]. Black holes of arbitrary small mass (Type-II gravitational collapse) can be produced in this way and the critical discretely/continuously self-similar solution arises as a threshold, separating formation of naked singularity (zero-mass black hole) from dispersing solutions.

Another kind of the threshold configurations is static solutions with at least one unstable eigenmode. The well-known example of such a threshold is the lowest N=1 Bartnick–McKinnon (BK) solution in a coupled system of Einstein–Yang–Mills equations [18]. This threshold solution provides Type-I gravitational collapse scenario with a finite mass gap in spectra of produced black holes; the smallest black hole, formed in this way, has a mass equal to N=1 BK static solution [2].

In this paper we focus on static threshold configurations. We consider spherically symmetric system of coupled SU(2) Yang–Mills-dilaton (YMd) equations

in 3+1 Minkowski space-time. This system possesses infinite number of finite energy static regular solutions which are parameterized by the number of zeros  $N=1,2,3,4\ldots$  of relevant YM function [19]. All of these static solutions are unstable and have N even-parity unstable eigenmode in a small linear perturbation approach. We have shown in one of our previous papers [9] that this YMd system is supercritical in PDE terminology [20] and all solutions of the corresponding evolutional Cauchy problem with «large enough» initial data result in finite time blow-up.

It is widely believed that a static unstable solution with one unstable eigenmode could be threshold configurations in supercritical PDE equations. In other words, these static solutions should have stable manifold of codimension 1 and the instability results from a simple negative eigenmode. This conjecture was proven in some cases analytically [14] and numerically [15]. It was shown numerically in various models that blow-up/scattering alternative in a final solutions asymptotics results from the sign of the excited single unstable eigenmode [15, 21].

The considered YMd system represents more general case because it posesses an infinite family of the static solutions with  $N=1,2,3,4,\ldots\infty$  unstable modes correspondingly. A stable manifold of these solutions with N>1 has a codimension more than 1 and a few natural questions arise as a result: what is a role of higher static solutions with N>1; do they also relate to the distinct thresholds, separating blow-up and scattering; and if so, what is the role of higher unstable modes in this blow-up/scattering alternative?

To answer these questions, we systematically studied the decay of various lowest static YMd solutions under the independent excitations of all their proper unstable eigenmodes. The results of these numerical studies are presented in Sec. 3. Section 1 contains basic notations and main field equations. In Sec. 2, we discuss the basic properties of the static intermediate attractors. Conclusions, discussion, and further open questions are summarized in Sec. 4.

### 1. PRELIMINARY BASIC FACTS AND EQUATIONS

A coupled system of Yang–Mills-dilaton (YMd) fields in 3+1 Minkowski space–time is given by the action:

$$S = \frac{1}{4\pi} \int \left( \frac{1}{2} (\partial \Phi)^2 - \frac{\exp[k\Phi]}{4q^2} F^{a\mu\nu} F^a_{\mu\nu} \right) d^3 x \, dt. \tag{1}$$

Here  $\Phi$  is the dilaton field,  $F^{a\mu\nu}$  is the Yang–Mills field, and k and g are dilaton and gauge coupling constants, respectively.

In the spherically symmetric case the dilaton field and the SU(2) Yang–Mills potential can be described in terms of two independent functions:

$$\Phi = \Phi(t, r), \quad A_0^a = 0, \quad A_i^a = \epsilon_{aik} \frac{x^k}{r^2} \Big( f(t, r) - 1 \Big).$$
(2)

After substitution (2) into (1) and rescaling  $\Phi \to \Phi/k$ ,  $r \to (k/g)r$ ,  $t \to (k/g)t$ ,  $S \to gkS$ , the dependence on two parameters k and g effectively vanishes, and the integration over the angular variables gives finally the reduced action:

$$S = -\int \left[ \frac{1}{2}r^2 \Phi_r^2 - \frac{1}{2}r^2 \Phi_t^2 + e^{\Phi} \left( f_r^2 - f_t^2 + \frac{(f^2 - 1)^2}{2r^2} \right) \right] dr dt.$$
 (3)

The corresponding system of field equations has the form of a coupled nonlinear wave equations in the following way:

$$f_{tt} + f_t \Phi_t - f_{rr} - f_r \Phi_r = \frac{f(1 - f^2)}{r^2},$$
 (4a)

$$\Phi_{tt} - \Phi_{rr} - \frac{2\Phi_r}{r} = -\frac{e^{\Phi}}{r^2} \left( f_r^2 - f_t^2 + \frac{(f^2 - 1)^2}{2r^2} \right). \tag{4b}$$

Invariance of the field equations (4) with respect to the replacement  $f \to -f$  allows one to put Yang–Mills function f(t,0)=1 at the origin without loss of generality. We look for finite energy solutions of (4) which are regular both at the origin and at the spatial infinity. These requirements provide boundary conditions for functions  $\Phi(t,r)$  and f(t,r) compatible with the field equations as follows:

$$f(t, r = 0) = 1, f_r(t, r = 0) = 0,$$

$$\Phi(t = 0, r = 0) = \Phi_0, \Phi_r(t, r = 0) = 0;$$

$$\lim_{r \to \infty} f(t, r) = \pm 1, \lim_{r \to \infty} f_r(t, r) = 0,$$

$$\lim_{r \to \infty} \Phi(t, r) = \Phi_\infty, \lim_{r \to \infty} \Phi_r(t, r) = 0.$$
(5)

Here  $\Phi_0$  is an arbitrary finite constant and  $\Phi_\infty$  is a constant depending on  $\Phi_0$  and on the total mass-energy of the configuration. Note that according to the regularity requirement Yang-Mills function should take its vacuum values  $f=\pm 1$  at the origin and at the spatial infinity.

The total mass-energy E of the configuration described by the field equations (4) is given by the energy functional:

$$M = E = \int_{0}^{+\infty} \varepsilon(t, r) dr = \int_{0}^{+\infty} \left[ \frac{1}{2} r^{2} \Phi_{r}^{2} + \frac{1}{2} r^{2} \Phi_{t}^{2} + e^{\Phi} \left( f_{r}^{2} + f_{t}^{2} + \frac{(f^{2} - 1)^{2}}{2r^{2}} \right) \right] dr, \quad (7)$$

where the energy density function  $\varepsilon(t,r)=T_t^t(t,r)$  is introduced in a standard way as the tt component of the energy-momentum tensor  $T_\mu^\nu$ . Energy E is unique on-shell conserved value for system (4): dE/dt=0.

For the further sake it is useful to introduce radial momentum density function  $\rho(t,r)$  which is a tr component of the energy-momentum tensor; in terms of the relevant functions  $\Phi(t,r)$  and f(t,r) it has the form:

$$\rho(t,r) = T_t^r = r^2 \Phi_t(t,r) \Phi_r(t,r) + 2e^{\Phi} f_t(t,r) f_r(t,r).$$
(8)

The total radial momentum  $P^r \equiv \int\limits_0^{+\infty} T_t^r(t,r) dr$  is not conserved for the given system, since the action functional (3) contains explicitly radial variable r. However, at any given values of t and r this function  $\rho(t,r)$  describes the total radial energy flux through the surface of sphere of radius r, and the sign of function  $\rho(t,r)$  indicates the direction of energy propagation: positive sign of  $\rho(t,r)$  corresponds to the ingoing (towards to the origin) energy flux and negative — to the outgoing energy flux.

Static (t-independent) regular solutions of system (4) with the boundary conditions (5) and (6) are well-known since early 90s [19]. Similar to the Bartnick–McKinnon (BK) solutions of the SU(2) Einstein–Yang–Mills equations system [18], there is an infinite discrete set of the regular static solutions  $\{f_N(r), \Phi_N(r)\}$  labeled by the total number N of zeros of YM function f(r),  $N=1,2,3,4,\ldots\infty$ , which were found numerically. The Yang–Mills functions  $f_N(r)$  oscillate N-1 times, being bounded inside the strip  $f_N(r) \in [-1,1]$ , whereas the dilaton functions  $\Phi_N(r)$  are monotonically growing.

The scale transformation

$$f \to f$$
,  $\Phi \to \Phi + \lambda$ ,  $r \to r \exp[\lambda/2]$ ,  $t \to t \exp[\lambda/2]$ ,  $\lambda = \text{const}$  (9)

does not change the field equations either. That is why without loss of generality one can put  $\Phi_0 = \Phi(t=0,r=0) = 0$  in (5). The mass-energy takes a scale-dependent value and it is transformed under the scale transformations (9) as

$$M \to \exp[\lambda/2]M.$$
 (10)

If the scale is chosen according to  $\lim_{r\to\infty}\Phi_N(r)\to 0$ , then the massenergy of the corresponding static YMd solutions increases with N as follows:  $M_1=1.60751,\ M_2=1.93112,\ M_3=1.98863,\ M_4=1.99814,\ M_5=1.99970,\ M_6=1.99995,...,M_\infty=2.0,$  saturating their upper limit  $M_\infty=2.0$  as  $N\to\infty$  [19].

In terms of the linear perturbation analysis every such a solution with N zeros of YM function  $\{f_N(r), \Phi_N(r)\}$  has N even-parity unstable modes [19].

Indeed, assume spherically symmetric perturbations of the regular static solutions  $\{f_N(r), \Phi_N(r)\}\$  of the following form:

$$f(t,r) = f_N(r) + \epsilon e^{-\Phi_N(r)/2} v(r) e^{i\omega t}, \quad \Phi(t,r) = \Phi_N(r) + \epsilon \frac{\sqrt{2}}{r} u(r) e^{i\omega t},$$
(11)

where  $\epsilon$  is a small parameter. This gives a standard matrix  $(2\times 2)$  Sturm-Liouville eigenvalue problem with respect to the appropriately normalized eigenfunctions  $\{u(r),v(r)\}$ . The negative eigenvalues  $\omega^2=\lambda<0$  correspond to the unstable eigenmodes. All the unstable eigenvalues  $\lambda_N^j, j=1,\ldots,N$  that correspond to the background solutions with N=1,2,3,4 are presented in the following table below in accordance with our paper [22]. The corresponding eigenfunctions were also found and plotted in [22, 23] and we use them to determine the initial data for the Cauchy problem in Sec. 3.

Unstable eigenvalues  $\{\lambda_N^i\}_{i=1}^N$  for the background static YMd solutions with N=1,2,3,4

| N                | $\lambda_N^1$  | $\lambda_N^2$   | $\lambda_N^3$                                    | $\lambda_N^4$   |
|------------------|--|---|--|-----------------|
| 1<br>2<br>3<br>4 | $-9.0566 \cdot 10^{-2}  -7.5382 \cdot 10^{-2}  -4.9346 \cdot 10^{-2}  -4.3455 \cdot 10^{-2}$ | $-2.0742 \cdot 10^{-4} \\ -1.4957 \cdot 10^{-4} \\ -5.9905 \cdot 10^{-5}$ | $-1.9622 \cdot 10^{-7} \\ -1.3278 \cdot 10^{-7}$ | $\sim -10^{-9}$ |

Now we proceed to another story inspired by the last decade developments in understanding of singularity formation for several classes of nonlinear wave equations. It was shown in our previous paper [9] that the considered system of Yang–Mills-dilaton equations (4) admits a hidden scale-invariant form. This observation allows one to make definite predictions about possible late-time solution asymptotics in a nonlinear regime under the assumption of a well-posed evolutional Cauchy problem.

Indeed, if we decompose the dilaton function  $\Phi(t,r)$  in the following way:

$$\Phi(t,r) = \phi(t,r) + 2\ln r,\tag{12}$$

the system of Eqs. (4) rewritten in terms of functions f(t,r) and  $\phi(t,r)$  becomes invariant under the global scale transformations of time and radial coordinate  $t \to t/\lambda$ ,  $r \to r/\lambda$ . The mass-energy functional (7) expressed in terms of the scale-invariant functions becomes

$$E = \int dr \left( \frac{1}{2} r^2 \phi'^2 + 2r \phi' + 2 + \frac{1}{2} r^2 \dot{\phi}^2 + r^2 e^{\phi} \left( f'^2 + \dot{f}^2 + \frac{(f^2 - 1)^2}{2r^2} \right) \right), \quad (13)$$

providing the homogeneous scale law for the mass-energy as

$$E\left[f(\frac{t}{\lambda}, \frac{r}{\lambda}), \phi(\frac{t}{\lambda}, \frac{r}{\lambda})\right] = \lambda^{\alpha} E[f(t, r), \phi(t, r)], \quad \alpha = +1.$$
 (14)

According to general expectations [20], the degree  $\alpha$  of scale parameter  $\lambda$ , occurring in the energy homogeneous scale law, defines the criticality class of the considered PDE equation, or system of equations. In particular, if  $\alpha>0$  the system is called *supercritical* as this takes place in our case and one should expect singularity formation in the corresponding well-posed Cauchy problem in a finite time and for all initial data, exceeding some threshold value. One should also expect that a part of the solution shrinking to the origin evolves in certain universal way prior to the singularity formation. It is believed that the mentioned universality is inspired by the existence of an attractor which these shrinking solutions attain for a while. These attractors, as a rule, are described by self-similar solutions. Exploring scale properties of the equations allows one to search for an explicit form of possible self-similar attractors.

In our case, the revealed invariance of the solutions under the scale dilations

$$f(t,r) \to f\left(\frac{t}{\lambda}, \frac{r}{\lambda}\right), \quad \phi(t,r) \to \phi\left(\frac{t}{\lambda}, \frac{r}{\lambda}\right)$$

allows one to search for the solutions which effectively depend only on a particular combination of the independent variables t/r, i.e., for self-similar solutions as follows:

$$f(t,r) = f(x), \quad \phi(t,r) = \phi(x), \quad x = \frac{T-t}{r}.$$
 (15)

The function  $\phi(t,r)$  defined in (12) and the positive constant T are transformed similarly to r,t under the dilations. The constant T could have the meaning of a blow-up time — absolute value of time in the evolution Cauchy problem when the singularity at the origin starts to develop and the solution becomes nondifferentiable.

In terms of functions f(x) and  $\phi(x)$  the system of PDEs (4) is transformed into a system of ordinary differential equations (ODEs). The system of ODEs with the appropriate boundary conditions was considered in [9] and the infinite discrete family of the desired self-similar solutions was found. These self-similar solutions can be parametrized by  $N=0,1,2,3,4,\ldots+\infty$  — the number of zeros of the Yang-Mills function f(x). According to the performed linear perturbation analysis, only the lowest self-similar solution with N=0 is stable.

And just this lowest N=0 self-similar solution can pretend to be a global stable attractor in the evolutional Cauchy problem as was shown in [9]. The Cauchy problem for the system (4), (5), (6) has been studied numerically for a

wide range of smooth finite energy initial data. It turns out that if the initial data exceed some threshold, the resulting solutions in a compact region that shrinks to the origin attain the N=0 self-similar solutions. These solutions, being self-similar, further evolve in the universal way in a finite time until the second derivative of the YM function at the origin starts growing infinitely, what indicates a singularity formation.

It should be noted that such a singularity formation (blow-up) at the origin is not accompanied by energy concentration according to the energy scale law (14). This scale law describes the energy of a self-similar part of the solution as it evolves, shrinking to the origin, whereas the total energy of the whole configuration (7) is conserved. Indeed, the energy of self-similar part of the solution at time  $t \leqslant T$  (T — blow-up time) inside the past light cone of the point t = T, t = 0 is equal to t = T0 and vanishes as  $t \to T$ 19.

The system dynamics determined by the near-threshold initial data in the mentioned Cauchy problem is a task of particular interest. In fact, solutions with various initial data approaching their corresponding threshold values could attain for a while (prior to attain N=0 self-similar attractor) some universal threshold configuration. In our case, the N=1 static YMd solution is one of such threshold configurations, that plays a role of an intermediate attractor. We discuss this in more detail in the next section.

#### 2. NOTES ABOUT STATIC INTERMEDIATE ATTRACTORS

This section, as well as the previous one, contains rather preparatory material to the next section. We would like to show that the N=1 static YMd solution of the system (4), (5), (6) is a local intermediate attractor and it is also a threshold configuration separating blow-up and scattering solutions. Following the conventional methodology we assume an isolated compact distribution of matter (YMd) fields as initial data in the Cauchy problem (4), (5), (6). Further nonlinear evolution of the corresponding initially ingoing wave is the main subject of the present section.

In this section we consider a compact distribution of YM field, determined by the function f(t=0,r) and by its partial derivatives at the initial slice t=0. Then, the initial profile of the dilaton function  $\Phi(t=0,r)$  is obtained by integration of the dilaton equation (4b) from the origin up to infinity assuming  $\Phi(t,r=0)=0, \Phi_{,t}(t=0,r)=0, \Phi_{,t,t}(t=0,r)=0$  (see [9] for more detail). The resulting value of the dilaton function at spatial infinity  $\Phi(t,r\to\infty)=\Phi_\infty^{\rm profile}$  is a key parameter which defines the position of the virtual static YMd solutions at this scale. Indeed, in order to study possible attaining static solutions, one should plot all their virtual images at the same scale, i.e., with  $\Phi_N(r\to\infty)=\Phi_\infty^{\rm profile}$  by using an appropriate shift of the dilaton function and the scale transformations (9). This was done for all simulations discussed below.

Without loss of generality we assume two types of the initial YM profile described by the one-parametric kink-type and Gauss-type distributions as follows:

$$f(t=0,r) = \frac{1-ar^2}{1+ar^2}, \qquad f(t=0,r) = 1-Ar^2 \exp\left[-\sigma(r-R)^2\right], \quad (16)$$

where  $\sigma$  is fixed and free parameters a and A control the strength of the given initial data.

If the initial data are less than the threshold values in terms of  $a_{\rm cr}, A_{\rm cr}$ , then the initially ingoing waves get smoothly bounced near the origin and are radiated away similarly to the solutions of linear wave equations. Positions of various YM and dilaton profiles at the moment of bouncing are plotted in Fig. 1 together with virtual images of the lowest N=1,2 static YMd solution at the appropriate scale. One can see that, as we are approaching the critical values of the parameters towards more strength initial data, the position of bounce is approaching from outside the virtual N=1 static YMd solution.

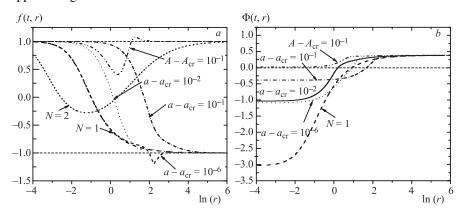


Fig. 1. Positions of YM functions f(t,r) (a) and the dilaton functions  $\Phi(t,r)$  (b) with various initial data, shown at the moment of bouncing. Virtual positions of the N=1,2 static YMd solutions are also plotted at the same scale. One can see that in the origin vicinity the virtual N=1 static YMd solution plays a role of border line in space; all dispersing solutions cannot penetrate this border line being bouncing outside

Dynamics of two various near-threshold solutions is presented in Fig. 2. Behaviour of the asymptotically scattered solution in the vicinity of the virtual N=1 static solution is presented in Fig. 2, a,c. One can see that initially purely ingoing wave attains the virtual static N=1 YMd solution for a while and after smooth bounce from it radiates away being transformed to the outgoing wave. If the relevant parameter in the initial profile slightly exceeds the threshold value one has a blow-up as a final asymptotics. The behaviour of the corresponding

solution is presented in Fig. 2, b, d. The initially purely ingoing wave attains the virtual static N=1 YMd solution for a while too, and then starts to collapse, attaining later on the universal N=0 self-similar solution which is a blow-up precursor.

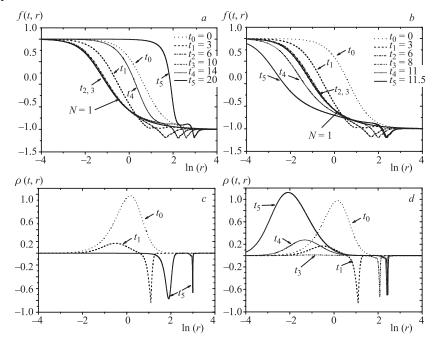


Fig. 2. Evolution of the kink-type initial data for the YM function f(t,r) with the key parameter values a, closed to the threshold one:  $a < a_{\rm cr} \, (a), \, a > a_{\rm cr} \, (b)$ . The mass–energy access, which is approximately equal to the difference between the kink mass–energy and the mass–energy of the N=1 static solution, is radiated away towards  $r \to \infty$  before the solution attains this intermediate attractor. The plot of the corresponding radial momentum density function  $\rho(t,r)$  is also presented (c,d): the negative  $\rho(t,r)$  corresponds to the outgoing energy flux

The time-dependent part of the energy functional for the considered solutions

$$\int_{0}^{+\infty} \left[ \frac{1}{2} r^2 \Phi_t^2 + e^{\Phi} f_t^2 \right] dr, \tag{17}$$

has a local minima at some instant of time for all solutions which attain the intermediate attractor. Gradual change of the initial parameters a and A in a small vicinity of their threshold values allows one to minimize this integral over

all range of the initial data parameters. The corresponding positions of the solution profiles (plotted at the moment when the integral has a minimum) converge to the limiting (static) threshold configuration separating asymptotically scattered and blow-up solutions. It is not surprising that the N=1 static YMd solution occurred to be such a limiting threshold configuration. This step-by-step shooting numerical strategy allows one to approach the threshold value of the relevant parameter in the initial data with precision of about  $10^{-11}$ .

The mass-energy of the static intermediate attractor is an absolute lower bound for the mass-energy of all solutions of the ingoing wave type which could attain this attractor. This (unreachable) limit corresponds to the vanishing integral (17). Hence, in order to have a chance to attain a static intermediate attractor, the mass-energy of the initial field configuration must exceed the mass-energy of the corresponding virtual static solution (calculated at the appropriated scale determined by  $\Phi_{\infty}^{\rm profile}$ ) which pretends to be an attractor. In this case, a considerable part of the energy surplus should radiate away prior to the solution attains the static attractor. The observed formation of an outgoing energy flux could serve as a useful numerical tool to resolve a possible attaindance to the intermediate attractor. Figure 2, c, d illustrates this statement: the negatively defined parts of the radial momentum density function  $\rho(t,r)$  testify to occurrence of the outgoing energy fluxes, which are formed prior to the solutions attain the static N=1 intermediate attractor.

To summarize, at least for those solutions which temporary attain the virtual N=1 static YMd solution the last one plays a role of a local threshold configuration separating scattering and blow-up solutions. This is an expected behaviour for the supercritical systems admitting static solutions with one unstable eigenmode. Note that this is the most clear case, since due to an evident transversality, a stable manifold of the N=1 static solution has codimension 1. Under the circumstances it was possible to observe convergence to the N=1 static threshold configuration starting with the arbitrary chosen simple kink-type or Gauss-type initial data at spatial infinity.

Situation becomes more complicated if we consider higher static YMd solutions with N>1, which have more than one unstable eigenmodes. Stable manifold of these solutions with N>1 has codimension >1 as well and in this case, for a number of reasons, it is difficult to create initial data at spatial infinity which could control (by the fine tuning of the governing parameters) the possible attaindance to the higher N>1 static solutions pretending to be distinct threshold configurations.

Instead, it is reasonable to start directly with this unstable static solutions and study their decay via unstable eigenmodes excitation. The role of various negative eigenmodes studied from the viewpoint of blow-up/scattering alternative is the main task of this paper and is considered in the next section.

# 3. DECAY OF STATIC YANG-MILLS-DILATON SOLUTIONS AND THEIR ASYMPTOTICS

We consider the coupled system of the YMd nonlinear wave equations (4) with the boundary conditions (5), (6). The initial data at t=0 are determined by the static solution  $\{f_N(r), \Phi_N(r)\}$  (N is fixed) perturbed by their proper unstable eigenfunctions  $\{v_N^i(r), u_N^i(r)\}$  (N is also fixed, N is the corresponding eigenvalue N is also fixed, N is alater N is also fixed, N is also fixed, N is also fixed, N

$$f(t=0,r) = f_N(r) + \epsilon e^{-\Phi_N(r)/2} v_N^i(r), \quad \Phi(t=0,r) = \Phi_N(r) + \epsilon \frac{\sqrt{2}}{r} u_N^i(r),$$
(18)

where  $\epsilon$  is a small parameter. Time derivatives at the initial time slice t=0 are obtained from (11) as follows:

$$f_t(t=0,r) = \epsilon \sqrt{-\lambda_N^i} e^{-\Phi_N(r)/2} v_N^i(r), \quad \Phi_t(t=0,r) = \epsilon \sqrt{-\lambda_N^i} \frac{\sqrt{2}}{r} u_N^i(r).$$
 (19)

The normalized eigenfunctions  $\{v_N^i(r), u_N^i(r)\}$  and the eigenvalues  $\lambda_N^i$  (table) are taken from our previous papers [22, 23]. Some lowest eigenfunctions  $\{v_N^i(r), u_N^i(r)\}$  are plotted in Fig. 3, a, b, as they enter into the relevant combinations in formula (18):

$$V_f^i(r) = e^{-\Phi_N(r)/2} v_N^i(r), \quad V_{\Phi}^i(r) = \frac{\sqrt{2}}{r} u_N^i(r).$$
 (20)

The background functions  $f_N(r)$ ,  $\Phi_N(r)$  and their unstable eigenfunctions  $v_N^i(r), u_N^i(r)$  have the following behaviour:

$$f_{N}(r=0) = 1, f'_{N}(r=0) = 0, f_{N}(r \to \infty) = \pm 1, f'_{N}(r \to \infty) = 0,$$

$$(21)$$

$$\Phi_{N}(r=0) = 0, \Phi'_{N}(r=0) = 0, \Phi_{N}(r \to \infty) = \tilde{\Phi}_{N}, \Phi'_{N}(r \to \infty) = 0,$$

$$(22)$$

$$v_{N}^{i}(r=0) = 0, v_{N}^{i}{'}(r=0) = 0, v_{N}^{i}(r \to \infty) = 0, v_{N}^{i}{'}(r \to \infty) = 0,$$

$$(23)$$

$$u_{N}^{i}(r=0) = \tilde{u}_{N}^{i}, u_{N}^{i}{'}(r=0) = 0, u_{N}^{i}(r \to \infty) = 0,$$

$$(24)$$

where  $\tilde{\Phi}_N$  and  $\tilde{u}_N^i$  are the obtained constants.

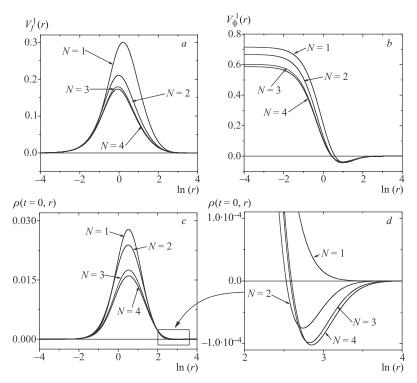


Fig. 3. The main unstable eigenfunctions entering the relevant combination (20) for the static YMd solutions with N=1,2,3,4 (a,b). The radial momentum density function  $\rho(t=0,r)$  at the initial moment t=0 in the Cauchy problem (18), (19) for the static YMd solutions with N=1,2,3,4 perturbed by their main unstable eigenfunctions (c) with  $\epsilon<0$ . The same is plotted (d) with the increased resolution in the vicinity of the right edge of the pulse. One can see that the only N=1 perturbed static YMd solution has a definite sign of radial density function  $\rho(t=0,r)$  everywhere

As a result, the boundary conditions for the considered evolutional Cauchy problem are summarized as follows:

$$f(t, r = 0) = 1, \quad f_r(t, r = 0) = 0, \quad \Phi(t = 0, r = 0) = \tilde{u}_N^i, \quad \Phi_r(t, r = 0) = 0;$$

$$\lim_{r \to \infty} f(t, r) = \pm 1, \qquad \lim_{r \to \infty} f_r(t, r) = 0,$$

$$\lim_{r \to \infty} \Phi(t, r) = \Phi_N, \qquad \lim_{r \to \infty} \Phi_r(t, r) = 0.$$
(26)

Note that the value of the dilaton function at the origin is defined by the boundary conditions at the initial time only:  $\Phi(t=0,r=0)=\tilde{u}_N^i$ . However,

on each other slice t>0 this value is a free parameter that evolves according to Eqs. (4). In other words, we put free boundary condition for the dilaton function at the origin  $\Phi(t>0,r=0)$ . At the same time, we keep the value of the dilaton fixed at infinity equal to its initial value  $\lim_{r\to\infty} \Phi(t\geqslant 0,r) = \Phi_N$ , that provides the same scale during the evolution.

Using the normalization condition for the unstable eigenfunctions  $\{v_N^i(r), u_N^i(r)\}$  [22], one can obtain a useful formula for the mass-energy shift caused by adding eigenfunctions  $\{v_N^i(r), u_N^i(r)\}$  to the background static solutions in accordance with (18):

$$E = E_N + 2\epsilon^2 \left| \lambda_N^i \right|, \tag{27}$$

where  $E_N$  is the mass–energy of the corresponding static solution  $\{f_N(r), \Phi_N(r)\}$  and  $\epsilon$  is a free small parameter. As we will see below, the sign of the free small parameter  $\epsilon$  plays a key role for the late-time solution asymptotics. However, it enters squared into the mass–energy shift formula (27) in the framework of the considered perturbation scheme.

So, we have a well-posed Cauchy problem of mixed type (both initial and boundary conditions are imposed), which has been solved numerically at various initial conditions with the help of an adaptive mesh refinement of the finite difference scheme that preserves the total energy during the evolution (see [9] for further details). The semi-infinite interval  $r \in [0, \infty)$  was replaced by an appropriate finite interval  $r \in [0, R_{\infty}]$  for the numerical reasons.

**3.1. Decay of the** N=1 **Static Solution.** Let us consider the N=1 static solution perturbed by its single unstable eigenmode with  $\lambda_1^1 = -9.0566 \cdot 10^{-2}$  as initial data:

$$f(t=0,r) = f_1(r) + \epsilon e^{-\Phi_1(r)/2} v_1^1(r), \quad \Phi(t=0,r) = \Phi_1(r) + \epsilon \frac{\sqrt{2}}{r} u_1^1(r) ,$$

$$(28)$$

$$f_t(t=0,r) = \epsilon \sqrt{-\lambda_1^1} e^{-\Phi_1(r)/2} v_N^i(r), \quad \Phi_t(t=0,r) = \epsilon \sqrt{-\lambda_1^1} \frac{\sqrt{2}}{r} u_1^1(r) .$$

$$(29)$$

The results of various simulations with different values of  $\epsilon$  allow us to conclude that the late-time asymptotics of the solutions depends on the sign of parameter  $\epsilon$  only. In fact, if parameter  $\epsilon < 0$  is negative, the solutions evolve for a while in the linear regime (11), then start to collapse and later on they attain the stable N=0 self-similar attractor. Finally, the singularity develops at the origin into a finite time T. The absolute value of T depends on the value of  $\epsilon$  in the initial data. All such solutions with various initial  $\epsilon < 0$  have the universal self-similar late-time asymptotics with the effective dependence on the difference of the time t and the absolute blow-up time T as r/(T-t).

To recognize the self-similar nature of the dilaton function, one should extract its self-similar part  $\phi(t, r)$  according to (12), which corresponds to the frame

appropriately shifted and rotated at the angle  $\beta = \arctan(-2)$  back clockwise (see [9] for details).

Typical profiles of the YM and the dilaton functions at various times are shown in Fig. 4. One should indicate the fact that the corresponding radial momentum density function (8) occurred to be always positively defined, starting with the initial time t=0 (see Fig. 3, c, d) until the blow-up. This means that there is no any outgoing energy flux at any time during the evolution.

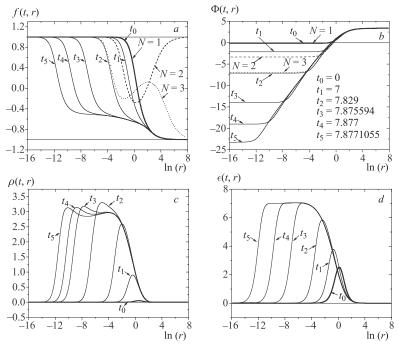


Fig. 4. The decay of the N=1 static solution along its single unstable eigenmode with  $\lambda_1^1=-9.0566\cdot 10^{-2}$  and  $\epsilon=-0.2$  which leads to blow-up. The YM f(t,r) profiles (a) and the dilaton profiles  $\Phi(t,r)$  (b) at various moments of time are plotted vs the logarithm of r. Virtual positions of the N=2,3 static YMd solutions at the same scale are also shown. At the later time, prior to blow-up, the solution attains the stable self-similar N=0 profile. The radial momentum density function  $\rho(t,r)$  (c) and the energy density function  $\epsilon(t,r)$  (d) are displayed at the same moments of time, which exhibits the purely ingoing energy flux

If  $\epsilon>0$ , the solutions evolve in the linear regime (11) for a while, then the nonlinear waves start moving towards a large r and finally one has a purely outgoing linear waves as a late-time solutions asymptotics. Indeed, as the outgoing wave propagates towards  $r\to +\infty$ , the influence of the nonlinear terms in the right-hand sides of Eqs. (4) becomes negligible and one deals with the linear

system of wave equations as follows:

$$f_{tt} + f_t \Phi_t - f_{rr} - f_r \Phi_r = 0, (30)$$

$$\Phi_{tt} - \Phi_{rr} - \frac{2\Phi_r}{r} = 0. \tag{31}$$

The solutions of the linear system (30) have the standard form:

$$f(t,r) = f_{\text{lin}}(t-r), \quad \phi(t,r) = \frac{\phi_{\text{lin}}(t-r)}{r}, \tag{32}$$

where  $f_{\rm lin}(t-r)$  and  $\phi_{\rm lin}(t-r)$  are arbitrary functions. The asymptotical profiles of the relevant YM  $f_{\rm lin}(t-r)$  and the dilaton  $\phi_{\rm lin}(t-r)$  functions are shown in Fig. 5 in the limit  $\epsilon \to 0$ . One should stress that similarly to the previous case  $\epsilon < 0$ , for  $\epsilon > 0$  the only purely outgoing energy flux was observed at any time of the evolution. In this respect the decay of the N=1 static YMd solutions via their unstable eigenmode excitation is rather exceptional.

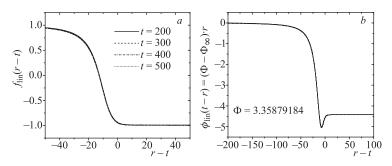


Fig. 5. The asymptotical profiles of the YM function  $f_{\rm lin}(t,r)$  (a) and profiles of the normalized dilaton function  $\phi_{\rm lin}(t-r)=(\Phi(t,r)-\Phi_{\infty})\times r$  ( $\Phi_{\infty}=3.35879184$  is the asymptotical value of the dilaton function for the N=1 static solution) (b) are displayed at later moments of time vs retarded null coordinate r-t. These asymptotical profiles are the result of the N=1 static solution decay along its single unstable eigenmode with  $\lambda_1^1=-9.0566\cdot 10^{-2}$  in the limit  $\epsilon\to 0$ 

**3.2. Decay of the** N=2 **Static Solution.** Now we consider first the static N=2 solution perturbed by its main unstable eigenmode with  $\lambda_2^1=-7.5382\cdot 10^{-2}$  and with the eigenfunctions  $\{v_2^1(r),u_2^1(r)\}$  in the initial data (18), (19).

The obtained results occurred to be qualitatively the same as in the previously described case of the static N=1 solution decay. For  $\epsilon<0$  the corresponding solutions start to collapse and later on they attain the N=0 self-similar attractor that leads to finite-time blow-up (see Fig. 6). However, in contrast to N=1 decay, some outgoing energy flux is formed at the initial time as a sequence of the unstable eigenfunction shape at its outer side (see Fig. 3, c, d). One can observe

that this outer part of the solution develops soon and then starts to propagate towards the spatial infinity separately on the main part of the solution (Fig. 6, d).

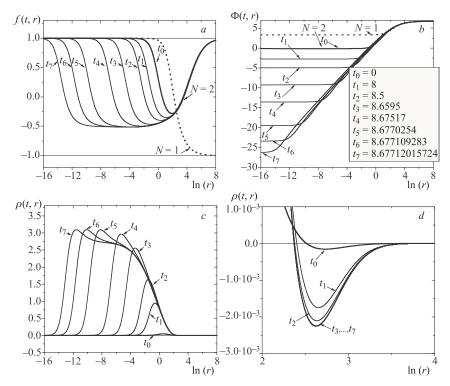


Fig. 6. The decay of the N=2 static solution along its main unstable eigenmode with  $\lambda_2^1=-7.5382\cdot 10^{-2}$  and  $\epsilon=-0.2$ , which leads to blow-up. The YM f(t,r) profiles (a) and the dilaton profiles  $\Phi(t,r)$  (b) at various moments of time are plotted vs the logarithm of (a). At the later time, prior to blow-up, the solution attains the stable self-similar (a)0 profile. The radial momentum density function (a)1 is displayed at the same moments of time. The negative values of function (a)2 indicate an outgoing energy flux, which can be detected at spatial infinity

For  $\epsilon > 0$  the solutions radiate away to the spatial infinity. Figure 7 shows the typical pictures of such solutions.

If we consider excitation of the second unstable eigenmode with  $\lambda_2^2 = -2.0742 \cdot 10^{-4}$  and with the eigenfunctions  $\{v_2^2(r), u_2^2(r)\}$  in the initial data (18), (19), the late-time solutions asymptotics occurs to be independent of the sign of parameter  $\epsilon$ . Indeed, after some small oscillations near the static N=2 configuration (see Figs. 8 and 9) both solutions start to collapse, then they attain the N=0 self-similar attractor that leads to a finite-time blow-up. In other

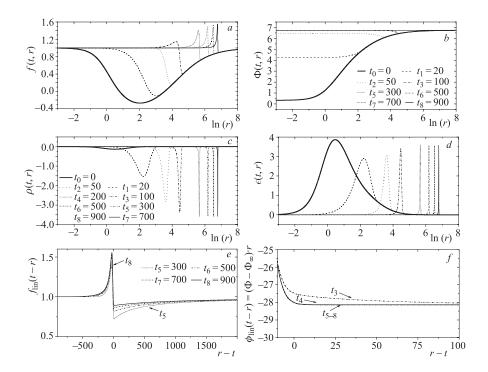


Fig. 7. The decay of the N=2 static solution along its main unstable eigenmode with  $\lambda_2^1=-7.5382\cdot 10^{-2}$  and  $\epsilon=+0.1$ , which leads to scattering. The YM f(t,r) (a) and the dilaton profiles  $\Phi(t,r)$  (b) are displayed at various moments of time vs the logarithm of r. The radial momentum density function  $\rho(t,r)$  (c) and the energy density function  $\epsilon(t,r)$  (d) are shown at the same moments of time. The asymptotical profiles of the YM function  $f_{\rm lin}(t,r)$  (e) and the profiles of the normalized dilaton function  $\phi_{\rm lin}(t-r)=(\Phi(t,r)-\Phi_\infty)\times r$  ( $\Phi_\infty=6.7478$  is the asymptotical value of the dilaton function for the N=2 static solution) (f) are also displayed vs the retarded null coordinate r-t

words, the excitation of the second unstable eigenmode in the N=2 static solution does not provide a blow-up/scattering alternative for the late-time solutions asymptotics. As we will show below, the same is true for all higher unstable eigenmodes of other static solutions with N>1: the independent excitation of higher unstable eigenmodes always leads to the finite-time blow-up.

Note that small but detectable outgoing energy flux was observed in both cases  $\epsilon>0,\ \epsilon<0$ , if the second unstable mode was excited. Similar to the main unstable mode excitation, the outgoing pulse is already formed at the initial time owing to the unstable eigenfunctions shape at their outer sides.

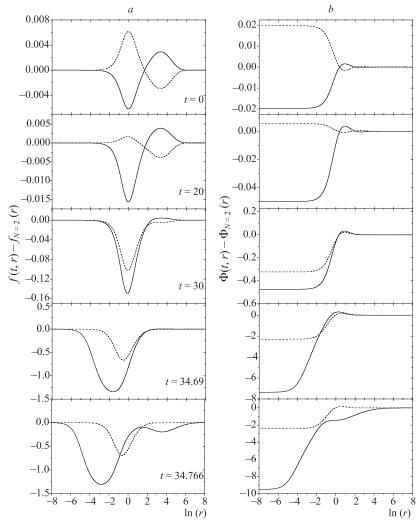


Fig. 8. The decay of the N=2 static solution along its second unstable eigenmode with  $\lambda_2^2=-7.5382\cdot 10^{-2}$  and  $\epsilon=\pm 0.5$ . The deviations from the static N=2 solutions are shown for the YM  $f(t,r)-f_{N=2}(r)$  (a) and for the dilaton  $\Phi(t,r)-\Phi_{N=2}(r)$  (b) functions at various moments of time at the beginning of evolution. Solid lines correspond to the solution with  $\epsilon=-0.5$ , dashed lines — to the solution with  $\epsilon=+0.5$ 

**3.3. Decay of the** N=3,4 **Static Solutions.** The static N=3 and N=4 solutions have 3 and 4 different unstable eigenmodes, respectively.

An excitation of the main unstable modes with  $\lambda_3^1=-4.9346\cdot 10^{-2}$  for the N=3 YMd static solution and with  $\lambda_4^1=-4.3455\cdot 10^{-2}$  for the N=4 static

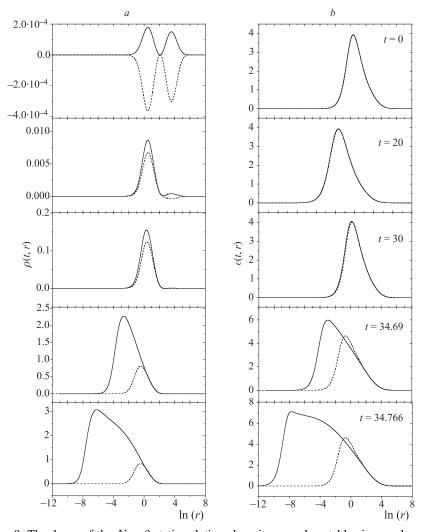


Fig. 9. The decay of the N=2 static solution along its second unstable eigenmode with  $\epsilon=-0.5$  (solid lines) and  $\epsilon=+0.5$  (dashed lines). The radial momentum density function  $\rho(t,r)$  (a, bottom) and the energy density function  $\epsilon(t,r)$  (b, bottom) are displayed at the same moments of time as in Fig. 8

solution provides a blow-up/scattering alternative, where the sign of  $\epsilon$  is a key parameter, similar to the N=1,2 static YMd solutions decay.

Similarly to the static N=2 solution decay, in the case of negative values of  $\epsilon$ , which leads to blow-up, a small but detectable outgoing energy flux was observed arising at the initial moment of time (see Fig. 10).

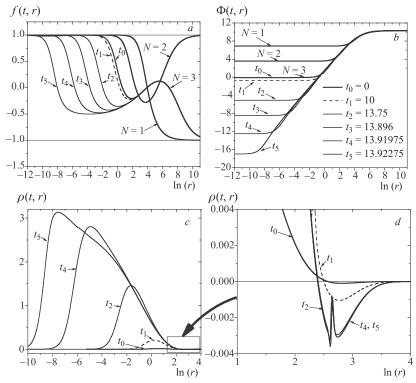


Fig. 10. The decay of the N=3 static solution along its main unstable eigenmode with  $\lambda_2^1=-4.9346\cdot 10^{-2}$  and  $\epsilon=-0.2$ , which leads to blow-up. The YM f(t,r) profiles (a) and the dilaton profiles  $\Phi(t,r)$  (b) are plotted at various moments of time. The radial momentum density function  $\rho(t,r)$  (c,d) is displayed at the same moments of time. The negative values of function  $\rho(t,r)$  (d) indicate an outgoing energy flux, which can be detected at spatial infinity

Along the same lines, the independent excitations of the higher unstable modes (with  $\lambda_3^2 = -1.4957 \cdot 10^{-4}$ ,  $\lambda_3^3 = -1.9622 \cdot 10^{-7}$  for the N=3 static solution and with  $\lambda_4^2 = -5.9905 \cdot 10^{-5}$ ,  $\lambda_4^3 = -1.3278 \cdot 10^{-7}$ ,  $\lambda_4^4 = -1 \cdot 10^{-9}$  for the N=4 static solution) lead to the finite-time blow-up independently of the sign of parameter  $\epsilon$  in the initial data. As a result, the asymptotical behaviour of these solutions is independent of the sign of  $\epsilon$ , quite similar to the N=2 static solution decay, discussed previously. Similarly to the decay of the N=2 static solutions via their second unstable mode excitation, a small but detectable outgoing energy flux was observed in both cases  $\epsilon>0$ ,  $\epsilon<0$ , if the highest unstable modes have been excited.

We have also studied the possibility of attaining some lower N-1,..1 YMd static solutions following the decay of the static YMd solutions with N zeros

of the YM function (N=2,3,4) in both ways (blow-up/scattering). One can conclude that these solutions never attain other possible intermediate attractors of the low mass-energy.

It seems reasonable that the decay of higher N>4 static YMd solutions is qualitatively similar to the studied ones with N=1,2,3,4. This allows us to draw the following conclusions.

### 4. CONCLUSIONS AND DISCUSSION

We obtained strong numerical evidences in favour of the following statements:

- All static YMd solutions are distinct local threshold configurations, separating blow-up and scattering solutions.
- The main unstable eigenmodes are only those responsible for the blow-up/scattering alternative in the final solution asymptotics for all static YMd solutions.
- $\bullet$  A sign of small parameter  $\epsilon$  in (18) is a key parameter, providing blow-up/scattering alternative when the main unstable eigenmodes are excited.
- Excitation of higher unstable eigenmodes always leads to finite-time blow-up independently of the sign of  $\epsilon$ .
- Decay of the N=1 static YMd solution via excitation of its unique unstable eigenmode is an exceptional case, because the resulting waves are revealing features peculiar to solitons. It was shown that such waves propagate in both radial directions as a whole without energy dispersion.

Following the Bizon-Tabor conjecture [6], we believe that singularity formation key properties are not specific features of definite nonlinear evolution equation, but rather are universal characteristics of a criticality class which this equation belongs to. In this way, the results obtained for blow-up can be valid as well for all supercritical systems of the same type and can shed new light on the old problems, inspired, in particular, by the last decade studies of black hole formation as a result of collapse of massless matter fields.

Let us remind that if gravity is included, say, in the Einstein–Yang–Mills (EYM) system of spherically symmetric equations [2], the smallest black hole mass formed in Type-I gravitational collapse occurs to be exactly equal to the mass of the lowest unstable N=1 Bartnick–McKinnon (BK) solution. It is possible to take for granted that N=1 BK solution is a local threshold configuration which separates dispersing and collapsing solutions. Thus, the smallest black hole in Type-I collapse is formed if the unique unstable eigenmode of N=1 BK solution is excited with an appropriate sign of  $\epsilon$  in a limiting case as  $\epsilon \to 0$ . If these statements are accepted, then a natural question arises of why all matter which forms N=1 BK solution appears inside black hole event horizon and no any outgoing energy flux is produced. In fact, tales of outgoing

pulses formed due to backscattering of ingoing collapsing waves on a space-time curvature are most general and universal sources of information about collapse details for a distant observer. In addition to this, a various basic processes inside black holes, such as a mass inflation [24, 25] phenomenon, are also inspired by the backscattering of ingoing matter pulses. In the case under consideration an absence of such an outgoing energy flux during N=1 BK solution decay is very unusual and interesting.

On the basis of the obtained conclusions, we believe that any supercritical system (with gravity included or not) has similar origin of this phenomenon. As we have shown, decay of the lowest static solution in YMd system via its single unstable eigenmode excitation produces exceptional nonlinear soliton-like wave, which can propagate in both radial directions as a whole without backscattering of the energy. Accepting the universality conjecture it is possible to assume that similar soliton-like wave is formed in Einstein–Yang–Mills system that naturally explains the equality of the smallest black hole mass to the mass of the N=1 BK solution. We plan to study soliton-like behaviour of such solutions in more detail in a separate paper.

On the other hand, the collapse decay of higher N>1 static unstable solutions is always accompanied by some energy flux to spatial infinity. Thus, the question about lower bound of mass-energy kink, attaining some distinct N>1 static threshold configuration prior to blow-up, is more subtle. We plan to consider this problem separately as well.

**Acknowledgements.** Discussions with V.P. Gerdt and A.V. Glagyshev are greatly acknowledged. This research was supported in part by RFBR grant 05-01-00645, RFBR grant 06-01-00530 and RFBR-BRFBR grants 06-01-81014, 04-01-81011.

### REFERENCES

- 1. Choptuik M. W. // Phys. Rev. Lett. 1993. V. 70. P. 9.
- 2. Choptuik M. W., Chmaj T., Bizon P. // Phys. Rev. Lett. 1996. V. 77. P. 424.
- 3. Lechner Ch. et al. // Phys. Rev. D. 2002. V. 65. P. 081501(R).
- Gundlach C. // Phys. Rev. D. 1997. V. 55. P. 6002; Living Rev. Relativity. 1999. V. 2. P. 4; Phys. Rept. 2003. V. 376. P. 339.
- 5. Bizon P. // Acta Phys. Polon. B. 2002. V. 33. P. 1893.
- 6. Bizon P., Tabor Z. // Phys. Rev. D. 2001. V. 64. P. 121701(R).
- 7. Bizon P., Chmaj T., Tabor Z. // Nonlinearity. 2000. V. 13. P. 1411.

- 8. Bizon P., Chmaj T., Tabor Z. // Nonlinearity. 2001. V. 14. P. 1041.
- 9. Donets E. E., Streltsova O. I., Boyadjiev T. L. // Phys. Rev. D. 2003. V. 68. P. 125010.
- Liebling S. L., Hirschmann E. W., Isenberg J. // J. Math. Phys. 2000. V.41. P. 5691; math-ph/9911020.
- 11. Isenberg J., Liebling S. L. // J. Math. Phys. 2002. V. 43. P. 678.
- 12. Liebling S. L. // Phys. Rev. D. 2002. V. 66. P. 041703(R)
- 13. Liebling S. L. // Phys. Rev. D. 2005. V. 71. P. 044019.
- 14. Krieger J., Schlag W. E-print: math.AP/0508574.
- 15. Bizon P., Chmaj T., Tabor Z. // Nonlinearity. 2004. V. 17. P. 2187.
- 16. Aichelburg P. C., Bizon P., Tabor Z. // Class. Quant. Grav. 2006. V. 23. P. S299.
- 17. Bizon P., Chmaj T., Schmidt B. G. // Phys. Rev. Lett. 2006. V. 97. P. 131101.
- 18. Bartnik R., McKinnon J. // Phys. Rev. Lett. 1988. V. 61. P. 141.
- 19. Lavrelashvili G., Maison D. // Phys. Lett. 1992. V. 295. P. 67.
- Klainerman S. Progress in Nonlinear Differential Equations and Their Applications. Birkhauser, 1997. V. 29.
- 21. Szpak N. // Theor. Math. Phys. 2001. V. 127, No. 3. P. 817.
- Streltsova O. I. et al. // E-print: gr-qc/0408060, 2004; J. Comp. Math. and Math. Phys. 2005. V. 45, No. 5. P. 925.
- 23. Hayryan E. A. et al. // Math. Model. 2005. V. 17, No. 6. P. 103.
- 24. Poisson E., Israel W. // Phys. Rev. D. 1990. V. 41. P. 1796.
- 25. Belinskii V.A., Khalatnikov I.M. // ZhETF. 1969. V.56. P.1700 [Sov. Phys. JETP. 1969. V.29. P.911];
  - Belinskii V. A., Khalatnikov I. M., Lifshitz E. M. // Adv. Phys. 1970. V. 19. P. 525; Sov. Phys. Usp. 1971. V. 13. P. 745;
  - Misner C. W. // Phys. Rev. Lett. 1969. V. 22. P. 1071.

Received on December 17, 2007.

## Редактор В. В. Булатова

Подписано в печать 21.04.2008. Формат  $60 \times 90/16$ . Бумага офсетная. Печать офсетная. Усл. печ. л. 1,62. Уч.-изд. л. 2,32. Тираж 310 экз. Заказ № 56147.

Издательский отдел Объединенного института ядерных исследований 141980, г. Дубна, Московская обл., ул. Жолио-Кюри, 6. E-mail: publish@jinr.ru www.jinr.ru/publish/