# SEARCH FOR LOW-MASS EXOTIC MESONIC STRUCTURES: II. ATTEMPTS TO UNDERSTAND THE EXPERIMENTAL RESULTS

B. Tatischeff

CNRS/IN2P3, Institut de Physique Nucléaire, Orsay; Univ. Paris-Sud, Orsay, France

E. Tomasi-Gustafsson

DAPNIA/SPhN, CEA/Saclay, Gif-sur-Yvette Cedex, France

Our previous paper, part I of the same study, shows the different experimental spectra used to conclude on the genuine existence of narrow, weakly excited mesonic structures, having masses below and a little above the pion (M=139.56 MeV) mass. This work [1] was instigated by the observation, in the  $\Sigma^+$  disintegration:  $\Sigma^+ \to pP^0$ ,  $P^0 \to \mu^-\mu^+$  [2], of a narrow range of dimuon masses. The authors conclude on the existence of a neutral intermediate state  $P_0$ , with a mass  $M=(214.3\pm0.5)$  MeV. We present here some attempts to understand the possible nature of the structures observed in part I.

В предыдущей статье, посвященной данной теме, были продемонстрированы различные экспериментальные спектры, на основании анализа которых был сделан вывод о существовании узких, слабо возбужденных мезонных структур, имеющих массы чуть меньше массы пиона (M=139,56 МэВ). Наша предыдущая работа [1] была вызвана обнаружением в распаде  $\Sigma^+$  ( $\Sigma^+ \to p P^0, P^0 \to \mu^- \mu^+$ ) [2] узких областей, соответствующих массам димюонов. Был сделан вывод о том, что существует нейтральное промежуточное состояние  $P_0$  с массой  $M=(214,3\pm0,5)$  МэВ. В данной работе представляются попытки понять возможную природу структур, обнаруженных в части I.

## PACS: 13.60.Le, 14.40.Cs, 14.80.-j

## INTRODUCTION

In part I of the same study [1], several spectra were presented, showing narrow and weakly excited structures, having masses below and just above the pion mass ( $M=139.56~{\rm MeV}$ ). These data are mainly missing mass precise spectra of the  $pp\to ppX$  reaction studied at SPES3 (Saturne). Different selected results from COSY, Celsius, MAMI, and JLAB Hall A, Hall B, and Hall C were also shown, which confirm the genuine existence of the structures. The statistical confidence was often large. In some cases, this confidence is not large, but several structures at about the same masses were observed.

These masses are  $M=62,\,80,\,100,\,181,\,198,\,215,\,227.5,$  and 235 MeV, although the last one may be uncertain, since it is determined by only three data and located at the limit

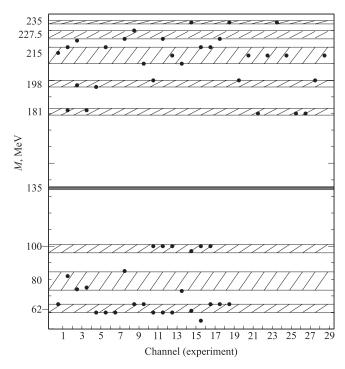


Fig. 1. Masses of the weakly excited structures extracted from several experiments

of the spectra. They are shown in Fig. 1. A few points, located around  $M=75~{\rm MeV}$ , may be thought as being not resolved structures. Indeed, when they are extracted none of the structures at  $M=100~{\rm or}~62~{\rm MeV}$  is observed. However, the symmetry of the masses reported in Fig. 1 may be considered as an indication of their genuine existence.

#### 1. DISCUSSION

1.1. Possible Mass Relation between Mesons and Baryons. Narrow structures in dibaryons [3], in baryons [4], and in mesons at larger masses [5,6] have already been previously observed. Mesonic structures appeared in the missing mass of the same reaction,  $pp \rightarrow ppX$ , but in different kinematical conditions from those discussed here. The sequence of the presently discussed low-mass exotic mesons reproduce fairly well the sequence of the low-mass exotic baryons [4]. Indeed, the three first narrow baryonic structure masses are M=1004, 1044, and 1094 MeV. We note that the first baryonic mass differences are M=1004-939=65 MeV, 1044-939=105 MeV, and 1094-939=155 MeV. The two first values agree with the masses extracted in the present study (and the third one is to compare to the meson mass). Such a property may indicate a relation between baryons and mesons. The possibility to calculate the baryon spectrum, starting from the meson one, has long been considered [7]. The shifts between adjacent masses, close to  $\Delta M \approx 20$  or 40 MeV, compare favourably to the model [8] which suggests the existence of a «genuine» Goldstone boson with a mass close to 20 MeV.

We observe mass differences close to  $\Delta M \approx 35$  MeV. The mass difference among the three lowest masses extracted before is close to  $\Delta M = 17.5$  MeV. A mass gap of

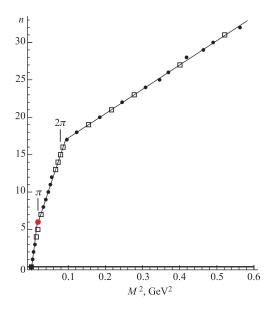
$$\Delta M = 35 \text{ MeV} = \frac{1}{2} \frac{m_e}{\alpha},$$

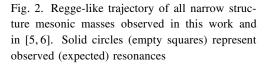
where  $m_e$  is the electron mass and  $\alpha$  is the fine structure constant, was observed among several narrow hadronic exotic masses [3]. Such gaps for leptons, mesons, and baryons have been discussed for a long time [11] and recently discussed again [12]. The mass difference observed here equals half this value. We notice that the first excited state of the light and stable nucleus  $^4\text{He}$  is close to  $\Delta M \approx 20$  MeV, not far from 17.5 MeV. The shift between both values could eventually be associated with residual interactions among several nucleons.

**1.2. Regge-Like Trajectories.** In order to support the hadronic nature of these low-mass mesonic structures, we study the Regge-like trajectories of all narrow exotic mesonic structure masses extracted [5,6] and those of the present work

$$n = a + bM^2. (1)$$

This is shown in Fig. 2, where filled circles correspond to experimental structure masses and empty squares to not observed masses. These masses follow three straight lines, the two inflexion points corresponding to one and two pion masses. We name them Regge-like trajectories, since the ordinate  $\ll n$  is arbitrary (as  $\ll a$ ) and corresponds to an unknown





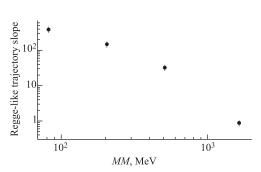


Fig. 3. Slopes of the Regge-like trajectories versus the mean mesonic mass of each straight line range

quantum number and not to the spin. The slopes &psin b of the straight lines are much larger than the slope of &psin b (PDG) mesons slope [14], which is close to 0.9 GeV $^{-2}$  when determined in the range  $\rho(770) \leqslant m \leqslant f_6(2510)$  [14]. Namely, their values, for the three straight lines from small to larger mesonic masses, are 390, 149.7, and 32.5 GeV $^{-2}$ . We notice that these four slopes, including the PDG meson slope, vary continuously. This is shown in Fig. 3 where the slope is reported versus the mean mesonic mass range (MM).

**1.3. Kaluza–Klein Mass Formula.** It has been shown that the Kaluza–Klein formula [15] predicts rather well the masses of the narrow exotic baryons experimentally observed [16] and also predicts, although a little less well, the masses of the narrow dibaryons experimentally observed. We use the same relation for one particle:

$$m_n^2 = m_0^2 + \frac{n^2}{R^2},\tag{2}$$

where  $R^{-1}=41.481$  MeV is the fundamental scale parameter and «n» the sequence of integer numbers. This second term describes the contribution to the mass of the extra dimensions. If we choose — arbitrarily —  $m_0=63.3$  MeV, adjusted to obtain  $m=m_\pi^+$  for n=3, we get the calculated masses shown in Fig. 4. These values compare quite well with several experimental masses of narrow low-mass mesonic structures. For instance, up to M=190 MeV, the number of calculated states and their masses are well reproduced.

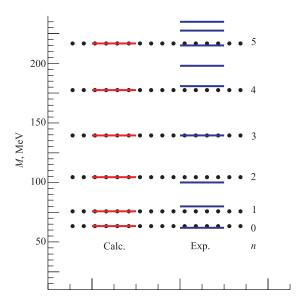


Fig. 4. Narrow meson low masses calculated using the Kaluza–Klein formula (n = 0, 1, 2, 3, 4, 5)

1.4. What Kind of Particles? The possibility to explain the 511-keV  $\gamma$ -ray line observed by the INTEGRAL satellite from the «galactic bulge» was discussed in relation with spin 0 or 1 boson particles, candidates for dark matter [9]. Indeed, as said by the author of [10], «It has long been understood that weakly interacting particles with masses smaller than a few GeV (but larger than  $\approx 1$  MeV) are expected to be overproduced in the early universe relative to the dark matter abundance». The author of [9] applied his calculations to dark

matter particle of mass either  $M=1,\,10,\,100$  MeV or 1 GeV. Although the range of masses fits the masses observed in this work, we have no argument to identify them to eventual dark matter particle(s).

### **CONCLUSION**

We have discussed the nature of the structures discussed in the previous part (I) of this study [1]. Their hadronic nature is supported by the Regge-like trajectory shown in Fig. 2. The masses of narrow exotic mesons, baryons, and dibaryons, observed before, were attributed to quark clusters [3–5,13]. For a review, see also [17]. We suggest that the structures shown here are also due to quark clusters as the previous ones. Since their masses are lower than the mass of two pions, they can only disintegrate through electromagnetic or weak interactions.

We thank Prof. E. A. Kuraev for valuable discussions.

#### REFERENCES

- 1. Tatischeff B., Tomasi-Gustafsson E. Search for Low Mass Exotic Mesonic Structures. Part I: Experimental Results // Part. Nucl., Lett. 2008. V. 5, No. 4(146).
- 2. Park H. et al. (HyperCP Collab.) // Phys. Rev. Lett. 2005. V. 94. P. 021801.
- 3. Tatischeff B. et al. // Phys. Rev. C. 1999. V. 59. P. 1878.
- 4. Tatischeff B. et al. // Eur. Phys. J. A. 2003. V. 17. P. 245.
- 5. Yonnet J. et al. // Phys. Rev. C. 2000. V. 63. P. 014001.
- 6. Tatischeff B. et al. // Ibid. V. 62. P. 054001.
- 7. Richard J. M. // Phys. Lett. B. 1981. V. 100. P. 515.
- 8. Walcher T. hep-ph/0111279v1. 2001.
- 9. Fayet P. // Phys. Rev. D. 2004. V. 70. P. 023514.
- 10. Dan Hooper // Phys. Rev. D. 2007. V. 75. P. 123001.
- Nambu Y. // Prog. Theor. Phys. 1952. V.7. P.131;
  Mac Gregor M. H. // Lett. Nuovo Cim. 1970. V.7. P.211.
- 12. Palazzi P. // Proc. of the 8th Intern. Symp. «Frontiers of Fundamental Physics», Madrid, 2006; Proc. of the 9th Intern. Workshop on Meson Production, Krakow, 2006.
- 13. Tatischeff B. et al. // Phys. Rev. C. 2005. V. 72. P. 034004.
- 14. Groom D. E. et al. (Particle Data Group) // Eur. Phys. J. C. 2000. V. 15. P. 1.
- 15. Arkhipov A. A. hep-ph/0309327v5. 2004.
- 16. Tatischeff B. // IPN Orsay, Rapport d'activite 2004-2005. Hadronic Physics and Matter. P. 37.
- 17. Bogdanova L. N., Dalkarov O. D., Shapiro I. S. // Ann. Phys. 1974. V. 84. P. 261.

Received on October 12, 2007.